CertainTeed



Vinyl Fence Products



High-quality vinyl fence systems from the #1 name in building products

For more than 100 years, homeowners and building professionals alike have relied on CertainTeed as a trusted source of innovative, high-quality products. That long-standing tradition continues today with the Bufftech[®] line of vinyl fence. Bufftech fence systems combine long-lasting beauty, quality and durability with style and performance innovations that are only available from CertainTeed.

THE FIRST NAME IN QUALITY, STYLE AND PERFORMANCE

CertainTeed Corporation is one of the nation's largest and most respected manufacturers of building materials. We offer a complete line of high-quality exterior building products including roofing, siding, windows, trim, foundations and pipe — plus our comprehensive line of low-maintenance fence, railing and decking. Our products are consistently ranked #1 in brand use by remodelers, builders, architects and consumers.

When you purchase a CertainTeed Bufftech fence, you're buying more than just a beautiful product. You're getting the resources of a market leader that continues to set new standards for innovation, quality and performance since its founding more than a century ago.

STA STA

CERTAINTEED SETS THE STANDARD

Customers look to CertainTeed for the latest innovations in style and performance. From our proprietary texturing process to our unique shades and stain blends, CertainTeed is the undisputed market leader in color and texture. Taking advantage of our extensive technological resources, CertainTeed continues to develop products offering exceptional performance and industry-first designs. Virtually maintenance-free, CertainTeed vinyl products deliver the ultimate in good looks and easy care, and never need staining or painting. We back it all up with the best warranty protection available anywhere.

UNPARALLELED PROFESSIONAL SUPPORT

CertainTeed helps you build your business with an industry-leading program of professional support —from product education and installation training to a wide array of sales tools and marketing resources. Programs such as Show Me the Money and Building Solutions[™] offer builders and remodelers education, training, support, incentives and rewards for purchases of CertainTeed products.



About CertainTeed

The Bufftech Advantage

TRADITIONAL FENCE Danbury Select Cedar Danbury Smooth Cape Cod Rothbury

Yorkshire

8

10

12

CLASSIC FENCE Manchester Classic Impressions Posts Canterbury

CONTEMPORARY FENCE

Baron Select Cedar Baron Smooth Monarch Princeton Countess Victorian

Semi-Private Fence

Imperial Select Cedar Imperial Smooth Columbia Millbrook

PRIVACY FENCE

Chesterfield CertaGrain Chesterfield CertaGrain Galveston CertaGrain Galveston Smooth Chesterfield Smooth Chesterfield with Lattice Accent Chesterfield with Victorian Accent Chesterfield with Huntington Accent Chesterfield with Westminster Accent Chesterfield with Westminster Accent Chesterfield Swoop and S Curve Chesterfield Smooth Gates New Lexington New Lexington with Lattice Accent New Lexington Swoop and S Curve

22 Post & Rail

2-Rail CertaGrain 3-Rail CertaGrain 4-Rail CertaGrain 2-Rail Smooth 3-Rail Smooth 4-Rail Smooth Crossbuck

GATES Coordinating Gates <u>Gate Har</u>dware

26 Accessories Post Caps Solar Lights

> LAWN AND GARDEN Aristocrat II Vineyard Pergola Beaumont II

SPECIFICATIONS

Chesterfield CertaGrain® in Sierra Blend Front cover photo: Chesterfield CertaGrain® in Honey Blend

The Bufftech[®]advantage

THE LEADER IN INNOVATION

Bufftech leads the vinyl fence industry with the widest array of innovative styles, colors and textures. Our CertaGrain[®] and Select Cedar textures deliver the most authentic woodgrain available today, replicating both the look and feel of true wood craftsmanship. Bufftech's CertaStucco[™] textured fence provides a cutting-edge alternative to traditional stucco walls in a beautiful low-maintenance design.

Bufftech offers a choice of 12 designer fence colors, including 7 multi-chromatic blends that capture the essence of stained wood. The Bufftech color palette coordinates beautifully with CertainTeed's industryleading spectrum of siding and trim colors, giving homeowners the ability to choose a fence that will complement their home's exterior.

What sets Bufftech apart from other vinyl fence products? The difference is in the details.

ROUTED RAILS

- Fence section can be racked to follow the slope of the terrain
- Precision routed for a clean, professional finish
- Ensures a safe, secure picket attachment with no unsightly glue or screws

ROUTED FENCE POST

- Superior aesthetics to unsightly brackets and screws
- A more secure connection that allows for thermal expansion season after season

HEAVYWEIGHT PICKETS

- Provide superior impact strength and resist the warping and oil canning found in flat panel fence
- Offering includes both profile and tongue & groove designs

Reinforced Bottom Rail*

Arctic Blend CertaGrain

Arbor Blend CertaGrain

• Eliminates sagging and bowing, producing a stronger fence


Frontier Blend CertaGrain

• Hour-glass design grips the end of pickets to add stiffness

Sierra Blend CertaGrain

Honey

Blend CertaGrain



*Offered with privacy, semi-private, classic and contemporary fence and Danbury/Rothbury traditional picket styles

White CertaGrain

Natural Class Streoolt

Almond Smooth

White Smooth

Almond CertaGrain

atural Clay CertaGrain

Performance Features	Bufftech Vinyl
Lifetime limited transferable warranty	4
Parts and labor warranty	4
Never needs painting or staining	4
Won't chip, peel, crack or splinter	V
Won't rot or support mold growth	V
Impervious to termites/wood-boring insects	4
No harmful chemicals	V
Concealed fasteners	V
Heavyweight pickets	V
Steel reinforced rails	V
Routed rails and posts	V
Self-extinguishing	4
Easy to assemble	4
High-quality raw materials	V
Lead free	V
Building code compliant	4
Meets ASTM standards	V
Wide choice of colors	V
Dark color fade protection	V
Woodgrain and stucco textures	V
Made in the U.S.A.	~

Look for these icons throughout the brochure on products that meet special performance requirements

COLORLAST[™] DARK COLOR FADE PROTECTION

Our acrylic formulation provides superior protection from the harsh rays of the sun, resulting in richer color that retains its vibrant hue for years to come. ColorLast is offered in Natural Clay, Autumn Brown, Arbor Blend, Arctic Blend, Brazilian Blend, Frontier Blend, Honey Blend, Sierra Blend, and Weathered Blend.

WINDZONE[™] PERFORMANCE

Almond CertaStucco

Miami-Dade County-approved NOA #06-1019.01* for exceptional performance in high wind conditions. *Expires 3-13-2013

MEETS POOL CODE

Styles that meet most local building codes for use around pools (applies to 4', 5' and 6' heights only).

White Select Cedar

Almond Select Cedar

THE BEST PROTECTION IN THE BUSINESS

CertainTeed stands behind the Bufftech line with an exceptional lifetime limited transferable warranty. We take it one step further by adding SureStart[™] protection – an exclusive CertainTeed benefit that covers warranted repair and replacement costs, including labor, for five years after installation. CertainTeed also guarantees the performance of Bufftech's darker colors and stain blends with our proprietary ColorLast[™] fade protection, a state-of-the art acrylic formulation that provides superior protection from the harsh rays of the sun.

SUPERIOR DESIGN AND PERFORMANCE

Bufftech fence is designed for exceptional performance. Premium features such as high-quality raw materials, steel reinforced rails, heavyweight pickets, routed rails and fence posts, and concealed fasteners ensure that Bufftech will outlast and outperform other vinyl fences. Our matching vinyl gates are unmatched in the industry, with a heavy-duty aluminum frame and the highest quality hardware on the market.

Backed by CertainTeed's exclusive WindZone[™] performance, Bufftech fence is engineered for use in high wind and hurricane conditions, as approved by Miami-Dade County NOA #06-1019.01[°]. Recognized as the most stringent standards in the country, Miami-Dade test protocols include dynamic wind load testing up to 110 mph. The Bufftech line also meets the strict requirements of the ASTM and includes styles that comply with local codes for swimming pool applications.

*Expires 3-13-2013

tor Blond Select

Natural Clay Select Cedar

Colors throughout this brochure are simulated. Consult product samples before making final selection.

Mission Ivory CertaStucco

A **timeless** look that's always **in style**

Almond
Natural Clay

White

Danbury Select Cedar in Sierra Blend shown with Chesterfield CertaGrain® in Sierra Blend



DANBURY SELECT CEDAR STRAIGHT/CONCAVE

Thru-picket "good neighbor" design is equally attractive on both sides. Thru-picket styles are 8' wide. Reinforced bottom rail.

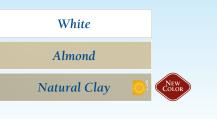
Heights: 4' Picket Style: 3" Pointed Picket Picket Spacing: 2-15/16"



DANBURY CONCAVE/ DANBURY STRAIGHT

Thru-picket "good neighbor" design is equally attractive on both sides. Thru-picket styles are 8' wide. Reinforced bottom rail.

Heights: 4' Picket Style: 3" Pointed Picket Picket Spacing: 2-15/16"



CAPE COD CONCAVE/CAPE COD

Heights: 3', 4' & 5' Picket Style: 3" Pointed Picket Picket Spacing: 2-7/16"



White

ROTHBURY CONCAVE/ROTHBURY

Thru-picket "good neighbor" design is equally attractive on both sides. Thru-picket styles are 8' wide. Reinforced bottom rail.

Heights: 4' Picket Style: 3" Dog Ear Picket Picket Spacing: 2-15/16"

White

Almond



YORKSHIRE/YORKSHIRE CONCAVE

Heights: 3' & 4' Picket Style: 3" Dog Ear Picket Picket Spacing: 2-7/16"



White

Sophisticated Styling in an elegant design

White

MANCHESTER WITH CLASSIC IMPRESSIONS[™] Posts (Recessed)

Thru-picket "good neighbor" design is equally attractive on both sides. Thru-picket styles are 8' wide. Steel reinforced bottom rail.

Heights: 3' & 4' posts available (available specifically to complement Manchester fence for flat and concave styles)



White

Manchester with Classic Impressions[™] Posts (fluted)

Thru-picket "good neighbor" design is equally attractive on both sides. Thru-picket styles are 8' wide. Steel reinforced bottom rail.

Heights: 3' & 4' posts available (available specifically to complement Manchester fence for flat and concave styles)



White

CANTERBURY/CANTERBURY SWOOP Heights: 3' & 4'

Picket Style: 1-1/2" Square Picket Spacing: 1-9/16"



White



MANCHESTER/MANCHESTER CONCAVE

Thru-picket "good neighbor" design is equally attractive on both sides. Thru-picket styles are 8' wide. Steel reinforced bottom rail.

Heights: 3' & 4' Picket Style: 1-1/2" Square Picket Spacing: 1-9/16"

Easy care with modern-day flair

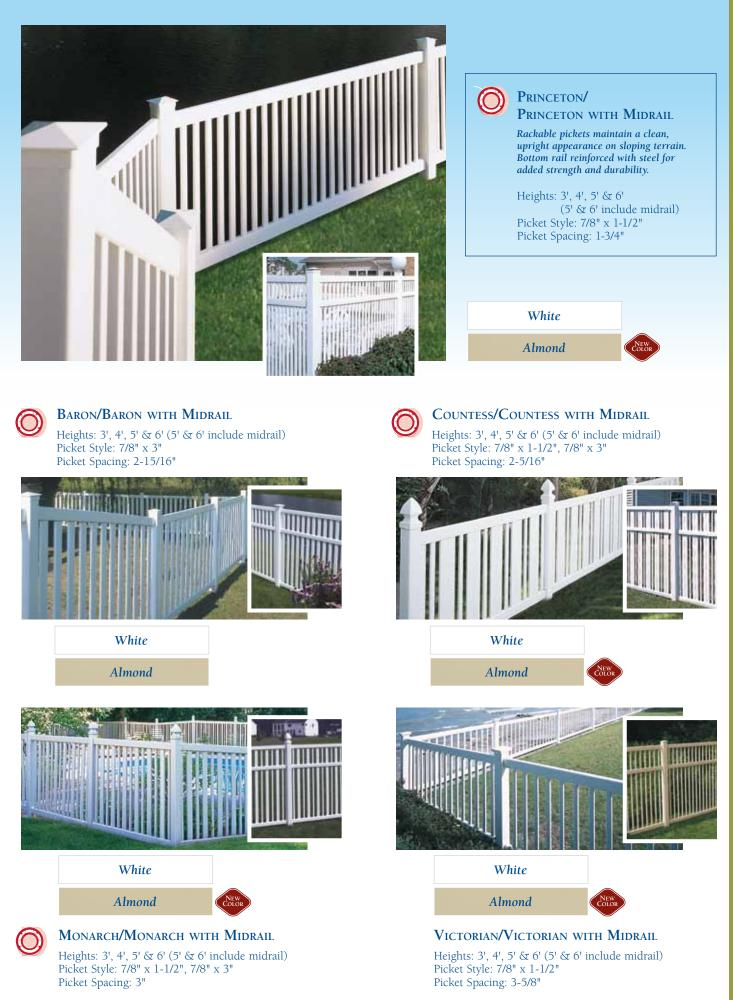


BARON SELECT CEDAR/ BARON SELECT CEDAR WITH MIDRAIL Heights: 4', 5' & 6' (5' & 6' include midrail) Picket Style: 7/8" x 3" Picket Spacing: 2-15/16"

White

Almond





A Smart option that complements any setting

White

Almond

Natural Clay

Sierra Blend

Imperial Select Cedar/ Imperial Select Cedar with Midrail

Thru-picket "good neighbor" design is equally attractive on both sides. Bottom rail reinforced with steel for added strength and durability.

Heights: 4', 5' & 6' (5' & 6' include midrail) Picket Style: 7/8" x 3" Picket Spacing: 7/16"

Imperial Select Cedar in Sierra Blend





White



COLUMBIA/COLUMBIA WITH LATTICE

Heights: 5' & 6' Picket Style: 7/8" x 6" Ribbed Picket Spacing: 4-9/16"






Millbrook

Heights: 5' & 6' Picket Style: 7/8" x 6" Ribbed Picket Spacing: 13/16"

Chesterfield The look and feel of real wood



Chesterfield CertaGrain® Brazilian Blend

Frontier Blend

Honey Blend

Veathered Blend

NE COL

The beauty of wood with the benefits of vinyl

Bufftech vinyl fence is a beautiful, long-lasting alternative to wood fence. Wood fences require painting or staining every few years to maintain the fence's appearance and to protect the wood from weathering. Bufftech fence won't warp, rot, splinter, peel or blister like wood, and it never needs sanding, staining or painting. Years from now, a Bufftech fence will look as beautiful as it did on the day it was installed.

Bufftech fence offers a realistic woodgrain texture and rich, authentic shades that replicate the look of natural wood without the maintenance.



Traditional wood fence vs. Chesterfield CertaGrain® vinyl fence in Arctic Blend



Traditional **Stucco** styling in an economical, *easy-care* design

Chesterfield CertaStucco[™] in Mission Ivory Inset: Chesterfield CertaStucco[™] in Almond

Mission Ivory

Almond



CHESTERFIELD WITH CERTASTUCCO[™] TEXTURE

Bufftech's innovative alternative to traditional stucco walls, CertaStucco won't crumble, peel, chip or crack due to settlement, or stain like traditional stucco. It eliminates the time-consuming, costly task of digging a foundation and finishing the wall.

Heights: 4', 5' & 6' Picket Style: 7/8" x 7" Tongue & Groove

An array of beautiful, long-lasting colors CertaGrain[®] fence delivers a deep woodgrain texture in a staggering array of colors,

including 4 solid colors and 7 stain blends.

PRIVACY

The perfect choice for complete privacy

GALVESTON WITH CERTAGRAIN[®] TEXTURE

Available in 7' and 8' heights — Galveston, our tallest privacy fence — offers the ultimate in complete privacy and is suitable for commercial applications. All three rails are reinforced with steel.

Heights: 7' & 8' Picket Style: 7/8" x 7" Tongue & Groove

Galveston CertaGrain® in Sierra Blend

Natural Clay

Arbor Blend

Arctic Blend

Sierra Blend

Weathered Blend

GALVESTON SMOOTH FINISH/ GALVESTON LATTICE (INSET) & GALVESTON VICTORIAN (NOT SHOWN) All three rails are reinforced with steel.

Heights: 7' & 8', 6' 8" plus 1' 4" Accent Picket Style: 7/8" x 7" Tongue & Groove

White





Chesterfield accents for unique style



CHESTERFIELD SWOOP AND S CURVE FENCE (SMOOTH FINISH)

Swoop and S Curve sections are ideal for transitioning from low to high fencing.

Heights: Transitions from 6' to 4' Available Colors: White & Almond Picket Style: 7/8" x 7" Tongue & Groove





CHESTERFIELD STRAIGHT (NOT SHOWN), CONCAVE AND CONVEX GATES (SMOOTH FINISH)

Combining Victorian elegance with a durable design, our premium gates feature a heavy-duty internal aluminum frame, self-closing hinges and lockable latches.

Straight Gate Heights: 4', 5' & 6' Available Straight Gate Colors: White, Almond & Natural Clay Concave and Convex Gate Height: 6' Concave and Convex Gate Available Color: White








THE SMART CHOICE FOR VALUE

New Lexington offers dependable performance at an economical price, with features you'd expect to find on higher-end fence products. New Lexington includes Bufftech's signature "v" groove picket and Classic Curve rail design. The bottom rail is steel reinforced for added strength and durability.





New Lexington Swoop and S Curve Fence

Transition from low to high fence sections with the New Lexington Swoop and S Curve fence. These specially designed fence sections provide an aesthetically appealing way to unify your fence installation. Heights: Transitions from 6' to 4' Available Colors: White & Almond Picket Style: 5/8" x 11-3/8" Tongue & Groove



A winning combination of beauty, durability and versatility

3-RAIL STYLE WITH CERTAGRAIN[®] TEXTURE

Rail Size (White): 1-1/2" x 5-1/2" Ribbed Rail Size (Sierra Blend*): 2" x 6" Ribbed

> White Sierra Blend

3-Rail Post & Rail CertaGrain® in White

SAFE FOR HORSES

Bufftech's post & rail fence provides a safe, reliable enclosure for horses and other livestock. Available with CertaGrain[®] texture, our post & rail fence offers the authentic look of painted wood fence with the durability, low maintenance and proven performance of Bufftech's premium vinyl design.

White

Sierra Blend

2-RAIL STYLE WITH CERTAGRAIN[®] TEXTURE[†] Rail Size (White): 1-1/2" x 5-1/2" Ribbed

Rail Size (White): 1-1/2" x 5-1/2" Ribbed Rail Size (Sierra Blend*): 2" x 6" Ribbed

4-Rail Style with CertaGrain[®] Texture (not pictured)

Available Colors: White & Sierra Blend* Rail Size (White): 1-1/2" x 5-1/2" Ribbed Rail Size (Sierra Blend*): 2" x 6" Ribbed

2-RAIL STYLE[†]

Rail Size: 1-1/2" x 5-1/2" Ribbed





4-RAIL STYLE

Rail Size: 1-1/2" x 5-1/2" Ribbed, 2" x 6" Ribbed





3-RAIL STYLE

Rail Size: 1-1/2" x 5-1/2" Ribbed, 2" x 6" Ribbed

Almond



Crossbuck[†]

Rail Size: 1-1/2" x 5-1/2" Ribbed



White

CertaGrain Post & Rail Fence in Sierra Blend is subject to manufacturer's "Installation Guidelines" in climates where the temperature exceeds 100° Fahrenheit. Consult our product installation instructions at www.certainteed.com for full details. †2-rail and Crossbuck styles are recommended for decorative purposes only

Heavy-duty aluminum frame gates

The All Martin

the days to a

Chesterfield CertaGrain[®] in Arctic Blend Inset: Chesterfield CertaGrain[®] in Sierra Blend

STAINLESS STEEL POST CAPS

The aluminum post cap with a textured decorative finish can be combined with our New England cap and coordinating with gate hardware.**

Offered in 4" x 4" and 5" x 5" sizes.



Bronze Pebble

Black Pebble

STAINLESS STEEL GATE HARDWARE

Give your gate the old-world look of wrought iron with our rugged, rust-free stainless steel gate hardware. The hardware includes hinge, strike and latch and is available in two decorative finishes: Black Pebble and Bronze Pebble





Strike and Latch in Bronze Pebble finish

Hinge in Black Pebble finish

HIGH PERFORMANCE NYLON GATE HARDWARE KITS

Versatile and virtually maintenance free, our premium nylon gate hardware offers key lockable latches, self-closing hinges and contoured gate handles. Available in Black.





Lokk•Latch[®] Deluxe

Lokk•Latch[®] with External Access Kit

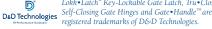


Gate•Handle"



Tru•Close[®] Adjustable, Self-Closing Gate Hinges

**Decorative cap and New England cap sold separately



Lokk • Latch® Key-Lockable Gate Latch, Tru • Close® D



COORDINATING GATES

Bufftech offers a wide selection of gates designed to match all of our fence styles, in a choice of heights and widths. Beautiful and durable, Bufftech gates offer easy installation and great performance. Choose from unassembled gate kits or pre-assembled gates that ship ready to install.



EXPANDED PRIVACY GATE WIDTH OFFERING

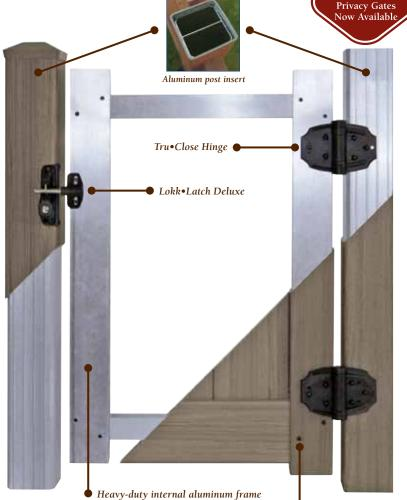
Bufftech's line of pre-assembled privacy gates has been expanded to handle a wider range of gate openings.

	Assembled Gate Sizes
Chesterfield	36-1/2", 50-1/2", 64-3/4"*
New Lexington	42-1/2", 50-1/2", 65-1/4"

* does not include concave, convex or Galveston gates

BUILT TO LAST

- Heavy-duty internal aluminum frame
- Stainless steel fasteners prevent corrosion
- Aluminum post insert adds strength and simplifies installation



4' and 5 Pre-Assembled

Distinctive details for the perfect finishing touch



DECORATIVE POST CAPS

Bufftech's decorative post caps feature a metallic and powder coat finish.



ACCESSORIES

26





Antique Gold



Antique Brown Antique Copper

SOLAR POST CAPS AND LIGHTING

Eco-friendly LED lights provide the ultimate in solar-powered accent lighting.

Antique Gray

Copper'

SOLAR POST CAPS







White* Black*






Black



Stainless

PVC POST CAPS

Bufftech's standard PVC post caps come in a variety of styles.







New England

Internal Flat



Stainless*









The perfect addition to any outdoor setting

VINYL ARBORS

Complement your Bufftech fence with an easy-care vinyl arbor. Choose from three elegant styles that add a personal touch to any home or garden. Our vinyl arbors combine classic beauty with low-maintenance durability.





BEAUMONT II Outside Dimensions: 96"h x 57"w x 32"d Inside Dimensions: 90"h x 49"w x 32"d

VINEYARD PERGOLA

Outside Dimensions: 93"h x 89"w x 54"d Inside Dimensions: 84"h x 48"w x 54"d



White

Product Specifications

	Style	Picket Size	Picket Spacing	Section Width Nominal	Rails	Steel Reinforcement Rail [']	Height	Color	
	12 Picket								
	Cape Cod (Pointed Cap)	7/8" x 3"	2-7/16"	72"	1-3/4" x 3-1/2" x 72"	None	3',4',5'	White	
	Yorkshire (Dog Ear Cap)	7/8" x 3"	2-7/16"	72"	1-3/4" x 3-1/2" x 72"	None	3',4'	White	
NNC	15 Picket Thru-Rail								
TRADITIONAL	Danbury (Pointed Cap)	7/8" x 3"	2-15/16"	96"	1-3/4" x 3-1/2" x 96"	Bottom	4'	White, Almond, Natural Clay	
TR	Danbury Select Cedar (Pointed Cap)	7/8" x 3"	2-15/16"	96"	1-3/4" x 3-1/2" x 96"	Bottom	4'	White, Almond, Natural Clay, Arbor Blend, Arctic Blend, Sierra Blend, Weathered Blend	
	Rothbury (Dog Ear Cap)	7/8" x 3"	2-15/16"	96"	1-3/4" x 3-1/2" x 96"	Bottom	4'	White, Almond	

SIC	Canterbury	1-1/2" x 1-1/2"	1-9/16"/ 4-5/8"	96"	2" x 6" x 94" (Ribbed Bottom) 2" x 3-1/2" x 94" (Mid/Top)	Bottom	3',4'	White
CLA	Manchester	1-1/2" x 1-1/2"	1-9/16"	96"	2" x 6" x 94" (Ribbed Bottom) 2" x 3-1/2" x 94" (Top)	Bottom	3',4'	White, Almond

CONTEMPORARY	Baron	7/8" x 3"	2-15/16"	96"	1-3/4" x 3-1/2" x 96"	Bottom	3',4',5',6'	White, Almond
	Baron Select Cedar	7/8" x 3"	2-15/16"	96"	1-3/4" x 3-1/2" x 96"	Bottom	4',5',6'	White, Almond
	Countess	7/8" x 1-1/2" 7/8"x 3"	2-5/16"	96"	1-3/4" x 3-1/2" x 96"	Bottom	3',4',5',6'	White, Almond
	Monarch	7/8" x 1-1/2" 7/8" x 3"	3"	96"	1-3/4" x 3-1/2" x 96"	Bottom	3',4',5',6'	White, Almond
	Princeton	7/8" x 1-1/2"	1-3/4"	96"	1-3/4" x 3-1/2" x 96"	Bottom	3',4',5',6'	White, Almond
	Victorian	7/8" x 1-1/2"	3-5/8"	96"	1-3/4" x 3-1/2" x 96"	Bottom	3',4',5',6'	White, Almond

ATE	Columbia ²	7/8" x 6" Ribbed	4-9/16"	96"	3-1/2" x 3-1/2" x 94"	Bottom (Aluminum)	5',6'	White
	Imperial	7/8" x 3"	7/16"	96"	1-3/4" x 3-1/2" x 96"	Bottom	3',4',5',6'	White, Almond, Natural Clay
SEMI-PRIVATE	Imperial Select Cedar	7/8" x 3"	7/16"	96"	1-3/4" x 3-1/2" x 96"	Bottom	4',5',6'	White, Almond, Natural Clay, Sierra Blend
SEN	Millbrook	7/8" x 6" Ribbed	13/16"	96"	2" x 6" x 94" (Top/Bottom) 1-3/4" x 3-1/2" x 94" (Midrail)	Bottom	5',6'	White, Almond

	Style	Picket Size	Picket Spacing	Section Width Nominal	Rails	Steel Reinforcement Rail*	Height	Color
	Chesterfield Smooth ²	7/8" x 7" Tongue & Groove	N/A	96"	2" x 6" Deco x 94" (Ribbed)	Bottom	4',5',6'	White, Almond, Natural Clay⁴
	Chesterfield CertaGrain ³	7/8" x 7" Tongue & Groove	N/A	96"	2" x 6" x 94" (Channeled)	Bottom	4',5',6'	White, Almond, Natural Clay, Autumn Brown, Arbor Blend, Arctic Blend, Brazilian Blend, Honey Blend, Frontier Blend, Sierra Blend, Weathered Blend
PRIVACY	Chesterfield CertaStucco ³	7/8" x 7" Tongue & Groove	N/A	96"	2" x 6" x 94" (Channeled)	Bottom	4',5',6'	Mission Ivory, Almond
PRIV	Galveston Smooth ²	7/8" x 7" Tongue & Groove	N/A	96"	2" x 6" Deco x 94" (Ribbed) (Top/Bottom) 2" x 6" x 94" (Ribbed - Midrail)	Top, Middle, Bottom	7',8'	White, Almond
	Galveston CertaGrain ³	7/8" x 7" Tongue & Groove	N/A	96"	2" x 6" Channeled x 94" (Ribbed) (Top/Bottom) 2" x 6" x 94" (Ribbed - Midrail)	Top, Middle, Bottom	7',8'	Natural Clay, Arbor Blend, Arctic Blend, Sierra Blend, Weathered Blend
	New Lexington ²	5/8" x 11-3/8" Tongue & Groove	N/A	96"	l-1/2" x 5-1/2" Deco x 94" (Ribbed)	Bottom	4',6'	White, Almond

	Style	Posts	Rails	Gates	Color
П	Post & Rail Smooth	5" x 5" on 8' Centers	l-1/2" x 5-1/2" Ribbed or 2" x 6" Ribbed	2-Rail - 6' wide (12' Double Drive) 3- and 4-Rail - 8' wide (16' Double Drive)	White, Almond
POST & RAIL	Post & Rail Textured	5" x 5" on 8' Centers	1-1/2" x 5-1/2" Ribbed or 2" x 6" Ribbed	2-Rail - 6' wide (12' Double Drive) 3- and 4-Rail - 8' wide (16' Double Drive)	White, Sierra Blend
PC	Crossbuck	5" x 5" on 8' Centers	l-1/2" x 5-1/2" Ribbed Crossrails, 1-1/2" x 5-1/2" Ribbed	Available in 8' Width Only, 16' Double Drive	White

¹ Standard for bottom rails where noted. Optional for top rails. Aluminum channel available and recommended for high corrosion areas.

² Lattice and Victorian accents available (Lattice only for Columbia & New Lexington).

 3 Textured finish is a 2" x 6" channeled rail.

⁴ 4' not available in Natural Clay.

Note: Chesterfield and Imperial styles in Clay, Autumn Brown, Arbor Blend, Arctic Blend, Brazilian Blend, Frontier Blend, Honey Blend, Sierra Blend and Weathered Blend have steel reinforcement in top and bottom rails.

Intermediate Rails: All 5', 6', 7' and 8' heights have an additional midrail with the same dimensions as top/bottom rails (except Chesterfield, New Lexington and all Traditional fences). Other exceptions are noted on specifications chart.

Posts: All 3' & 4' high fences available with true 4" x 4" posts except Chesterfield, Manchester and Canterbury (5" x 5" posts). Post & Rail and all 5', 6', 7' and 8' fences available with 5" x 5" posts.

Caps: Choice of External Flat, Internal Flat, Gothic, New England or Ball. (Please refer to page 26 for complete cap offering.)

Gates: Choice of factory pre-assembled gates or customizable gate kits for residential style fences. (Please refer to product catalog for complete gate offering.)



buildingresponsibly™

ASK ABOUT OUR OTHER CERTAINTEED PRODUCTS AND SYSTEMS:

EXTERIOR: ROOFING • SIDING • WINDOWS • FENCE • RAILING • TRIM • DECKING • FOUNDATIONS • PIPE **INTERIOR:** INSULATION • GYPSUM • CEILINGS

CertainTeed Corporation P.O. Box 860 Valley Forge, PA 19482 Professional: 800-233-8990 Consumer: 800-782-8777 www.certainteed.com

